

INGATESTONE





A SECLUDED ESCAPE IN A LEAFY COUNTRYSIDE VILLAGE

Discover an exclusive, private and contemporary collection of just nine 4 bedroom homes comprised over 3 floors, offering style and space in a well-connected location. This outstanding development has been thoughtfully designed to offer residents the things that matter most.

Each home benefits from open-plan living spaces for entertaining friends and family, and the highest quality finishes throughout.



EXPERIENCE THE FINER THINGS IN LIFE

Nestled between the towns and villages of Chipping Ongar and Blackmore with Chelmsford to the East and Ingatestone and Brentwood to the South. Ash Tree Grove benefits from a secluded yet well-connected location.

Ash Tree Grove is ideally placed to enjoy the rural setting of Nine Ashes. The beautiful village of Blackmore is less than a mile away by public footpath and offers a Post Office, Co-op, cafe and selection of pubs. For the outdoor enthusiast, the village provides excellent scenic walks and cycle routes. All whilst still being well positioned for easy access to Central London from nearby train stations including Ingatestone, Shenfield and Brentwood offering fast and frequent services into London.

An excellent choice of local schools are also close by including Blackmore Primary School, Moulsham Secondary School, Ingatestone infant school and Larchwood Primary School.











-BY CAR

18 Minutes (2.3 miles)
Chipping Ongar

16 Minutes (7.4 miles)

Ingatestone Train Station

Schoo

Supermarket / Market

Hospital

→ Overground Station

-BY RAIL

(via Ingatestone Train Station)

29 minutesDirect link toLiverpool Street Station

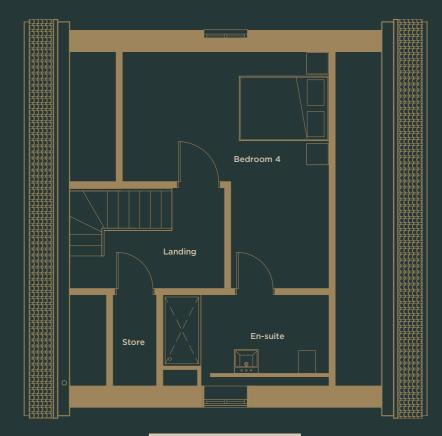
PLOT 1 & 2

127m² / 1368ft²



GROUND FLOOR PLAN





SECOND FLOOR PLAN

GROUND FLOOR		
Kitchen / Dining Sitting	22.6ft x 10.8ft	6.9m x 3.3m
Lounge	11.8ft x 11.5ft	3.6m x 3.5m

FIRST FLOOR		
Bedroom 1	13.8ft x 11.2ft	4.2m x 3.4m
Bedroom 2	11.2ft x 9.2ft	3.4m x 2.8m
Bedroom 3	11.2ft x 9.2ft	3.4m x 2.8m

SECOND FLOOR		
Bedroom 4	16.4ft x 14.1	5m x 4.3m

PLOT 3

127m² / 1368ft²



GROUND FLOOR PLAN





SECOND FLOOR PLAN

GROUND FLOOR		
Kitchen / Dining Sitting	22.6ft x 10.8ft	6.9m x 3.3m
Lounge	11.8ft x 11.5ft	3.6m x 3.5m

FIRST FLOOR		
Bedroom 1	13.5ft x 9.2ft	4.1m x 2.8m
Bedroom 2	13.1ft x 8.6ft	4m x 2.7m
Bedroom 3	10.8ft x 9.5ft	3.3m x 2.9m

SECOND FLOOR		
Bedroom 4	16.4ft x 14.1ft	5m x 4.3m

PLOT 4 & 6

160m² / 1723ft





SECOND FLOOR PLAN

GROUND FLOOR		
Kitchen / Dining	27.6ft x 19ft	8.4m x 5.8m
Lounge	17.7ft x 11.5ft	5.4m x 3.5m
Utility	9.5ft x 5.9ft	2.9m x 1.8m

FIRST FLOOR		
Bedroom 1	17ft x 12.5ft	5.2m x 3.8m
Bedroom 2	11.5ft x 9.2ft	3.5m x 2.8m
Bedroom 3	13.5ft x 8.2ft	4.1m x 2.5m

SECOND FLOOR		
Bedroom 4	15.7ft x 9.2ft	4.8m x 2.8m
Study	10.5ft x 8.2ft	3.2m x 2.5m

PLOT 5 & 7

160m² / 1723ft²







GROUND FLOOR		
Kitchen / Dining	29.9ft x 21ft	9.1m x 6.4m
Lounge	12.8ft x 11.5ft	3.9m x 3.5m
Utility	6 9ft x 6 2ft	21m x 19m

SECOND FLOOR PLAN

FIRST FLOOR		
Bedroom 1	12.1ft x 11.8ft	3.7m x 3.6m
Bedroom 2	17.7ft x 8.2ft	5.4m x 2.5m
Bedroom 3	13.8ft x 11.2ft	4.2m x 3.4m

SECOND FLOOR		
Bedroom 4	19ft x 10.2ft	5.8m x 3.1m

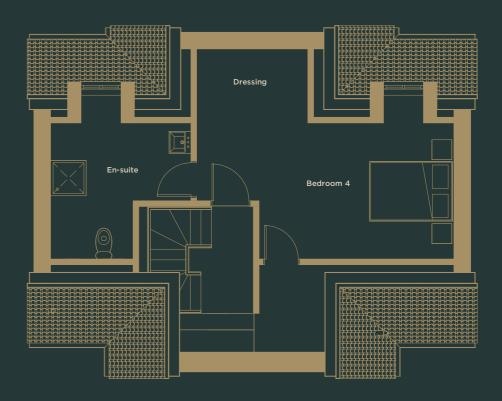
PLOT 8



GROUND FLOOR PLAN



FIRST FLOOR PLAN



SECOND FLOOR PLAN

GROUND FLOOR		
Kitchen / Dining	18.4ft x 11.2ft	5.6m x 3.4m
Lounge	18ft x 11.5ft	5.5m x 3.5m
Utility	6.9ft x 6.2ft	2.1m x 1.9m

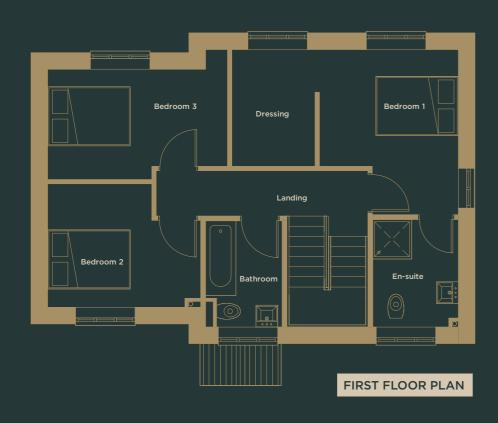
FIRST FLOOR		
Bedroom 1	12.1ft x 11.8ft	3.7m x 3.6m
Bedroom 2	17.7ft x 8.2ft	5.4m x 2.5m
Bedroom 3	13.8ft x 11.2ft	4.2m x 3.4m

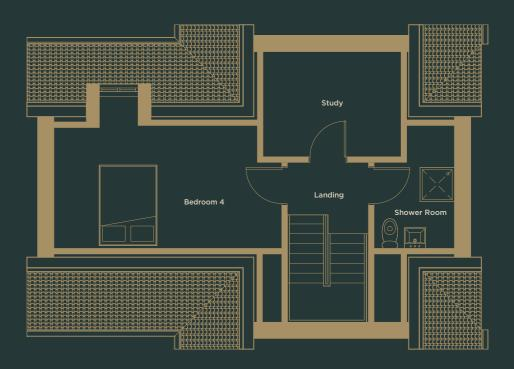
SECOND FLOOR		
Bedroom 4	19ft x 10.2ft	5.8m x 3.1m

PLOT 9



GROUND FLOOR PLAN





SECOND FLOOR PLAN

GROUND FLOOR		
Kitchen / Dining	19ft x 14.4ft	5.8m x 4.4m
Lounge	17.7ft x 11.5ft	5.4m x 3.5m
Utility	9.5ft x 6ft	2.9m x 1.8m

FIRST FLOOR		
Bedroom 1	16.4ft x 12.5ft	5m x 3.8m
Bedroom 2	11.5ft x 9.2ft	3.5m x 2.8m
Bedroom 3	13.5ft x 8.2ft	4.1m x 2.5m

SECOND FLOOR		
Bedroom 4	17.4ft x 9.2ft	5.3m x 2.8m
Study	10.5ft x 8.2ft	3.2m x 2.5m

SPECIFICATION

KITCHENS:

- Complementary light-coloured stone worktops and matching stone splashback
- 1.5 stainless undermount steel sink
- LED flexible strip lights on the underside
- Multi-gang switches for appliances

(HIGH-END RANGE OF VISIBLE APPLIANCES)

- Eye-level single combi-oven with grill and built-in microwave (Bosch)

- Integrated full-size dishwasherIntegrated washer/dryer (or separate washing machine / tumble dryer to utility if applicable)

INTERNAL FINISHES:

- · Staircase: Brilliant White with handrail and

- · Built in wardrobes to principle bedroom

CONNECTIVITY:

- complete ground floor
- All heating by Modern Air Source Heat Pump

ELECTRICAL:

- Low-energy downlighters in Kitchen, Bathrooms, entrance hallway and cloakrooms
- Ceiling-mounted smoke detectors

BATHROOM, EN-SUITES AND CLOAKROOMS:

- chrome brassware
- Half-height tiling to walls with sanitaryware fitted
 Full-height tiling around bath and shower enclosures
 Single tile splash-backs to cloakroom basins

- All en-suites have concealed cistern WC's with soft close (family bathroom has standard WC)
- Heated towel rails to bathroom and en-suites

- floor bathrooms

 Led lighted mirror to family bathrooms (ensuite sinks are wall hung)

EXTERNAL DETAILS:

- Switched light to the rear


- Landscaping to front gardens and rear gardens

- External tap to all plotsEV charging point to each home

- 10 Year New Build Warranty provided









ASH TREE GROVE

184 NINE ASHES ROAD

NINE ASHES

INGATESTONE

CM4 0JY



0208 059 0311

london@lanesexclusivehomes.co.uk

Whilst every care has been taken to ensure accuracy these particulars do not constitute part of any offer or contract and the right to change plans, specifications and materials is reserved. All measurements are given as a guide only. No liability can be accepted for any errors arising there from. No responsibility is taken for any other error, omission, or mis-statements in these particulars. Neither the vendor nor its agents make or give, whether in these particulars, during the negotiations or otherwise, any representation or warranty in relation to this property. Specifications for this development may not include fixtures, fittings and